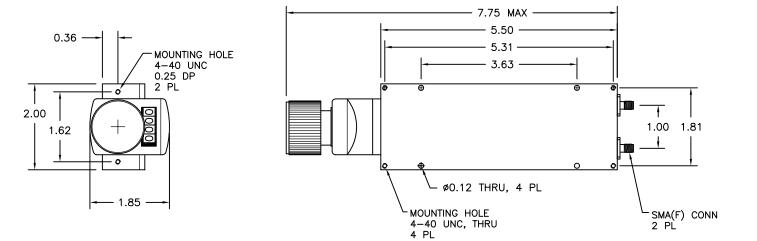
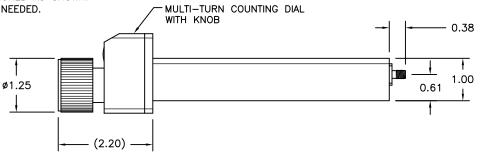
REV A	AUTH RL	DATE 07/13/01	INITIAL RELEASE	
в	RL	09/08/01	ADDED Ø0.12 THRU HOLES, 4 PL	
с	C DM 07/30/12 ADDED 'DIAL POSITION' NOTE ; CORRECTED M		ADDED 'DIAL POSITION' NOTE ; CORRECTED MODEL#	

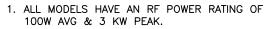


DIAL ORIENTATION

UNIT SHIPPED FROM FACTORY WITH DIAL POSITIONED AS SHOWN. DIAL CAN BE REPOSITIONED BY CUSTOMER AS NEEDED.



NOTES:



_										
	THIRD ANGLE PROJECTION:	\odot	APPROVALS	DATE			ADVANCED TECHNICAL MATERIALS, INC. TEL: (631) 289-0363 FAX: (631) 289-0358		SHALL NOT BE USED OR DISCLOS	
	UNLESS OTHERWISE NOTED, DIMENSIONS ARE IN INCHES, TOLERANCES ARE:		DRAWN RL	07/13/01			www.atmmicrov	. ,	WITHOUT THE PRIOR WRITTEN CONSENT OF ATM, INC. DO NOT SCALE DWG.	
	FRACTIONS: ±1/64		CHKD.		OUTLINF					
	MACHINED FINISH 63 🗸 OR BETTER		APRVD.		5.5" PHASESHIFTER — w/Digital Counting Dial					
F	DECI		MATERIAL							
F		3 PLACE			SIZE A	CAGE CODE OR8N4	ATM DWG #	4434w	REVISION C	
	±.01 ±.005		ATM STD GRAY		SCALE	NONE	MODEL # P15x	×D		