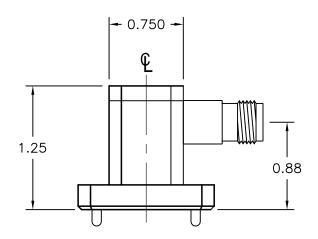
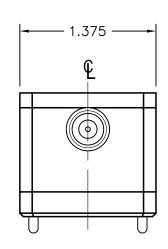
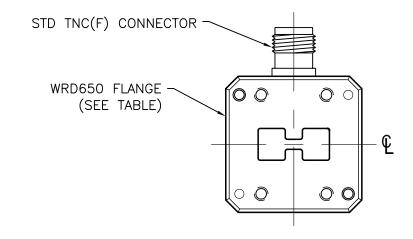
REV AUTH DATE
A DM 07/15/14 INITIAL RELEASE





| DOUBLE | DOUBLE RIDGE FLANGE TYPES | | | | | |
|-------------|---------------------------|-----------------|--|--|--|--|
| DESIGNATION | TYPE | HOLE PATTERN | | | | |
| C1 | COVER | ALL THRU/TAPPED | | | | |
| C2 | COVER | ALL TAPPED | | | | |
| C3 | COVER | ALL THROUGH | | | | |
| G1 | GROOVE | ALL THRU/TAPPED | | | | |
| G2 | GROOVE | ALL TAPPED | | | | |
| G3 | GROOVE | ALL THROUGH | | | | |



NOTES:

1. SHOWN WITH WRD650-C2 COVER FLANGE.

| | THIRD ANGLE PROJECTION: | ⊕ □ | APPROVALS | DATE | | ΛΤΛ | | ECHNICAL MATERIALS, IN 0363 FAX: (631) 289-0358 | SHALL NOT BE USED OR DISCLC |
|---|---|------------|---------------------------------------|----------|-----------------------------------|--------------------|----------------------|--|--|
| Ī | UNLESS OTHERWISE NOTED, DIMENSIONS ARE IN INCHES, TOLERANCES ARE: FRACTIONS: ±1/64 ANGLES: ±1/2° MACHINED FINISH 63 \(\) OR BETTER | | DRAWN DM | 07/15/14 | | | www.atmmicrowave.com | | WITHOUT THE PRIOR WRITTEN CONSENT OF ATM, INC. DO NOT SCALE DWG. |
| | | | CHKD. APRVD. | | OUTLINE wrd650 wg-coax adapter | | | | |
| | DECII 2 PLACE | MALS | MATERIAL ALUMINUM TREATMENT CHEM FILM | | SIZE | CAGE CODE OR8N4 | ATM DWG # | 16198 | REVISION A |
| | ±.01 | ±.005 | CHEM FILM | | SCVIE | NONE | MODEL # 650 | -255-XX | QUEET 1/1 |